Ministry of Internal Administration Observatory on Trafficking in Human Beings (OTSH)

THE NEED TO COLLECT, ANALYSE AND DISSEMINATE INFORMATION ON THE WITHIN THE CONTEXT OF SEXUAL EXPLOITATION AND A NATIONAL ACTION PLAN: AN OVERVIEW OF RELATED FINANCIAL AND HUMAN COSTS

ASSISTING VICTIMS OF HUMAN TRAFFICKING FOR SEXUAL EXPLOITATION AND MEASURING THE COSTS THEREOF Lisbon, 4-5 December 2017

ERA (Ramin Farinpour) in cooperation with the Centro de Estudos Judiciários, the Portuguese Association for Victim Support (APAV), LEFÖ, the Romanian National Agency Against Trafficking in Persons (ANITP), the Bulgarian National Commission for Combating Trafficking in Human Beings, the German Weißer Ring





What do **STATISTICS tells us (or NOT)**?

- \square Between 2008 and 2016 = 1.570 registers of (presumed) Victims of Trafficking.
- 569 "Confirmed Victims of Trafficking" and 308 "Presumed Victims of Trafficking".
 - □ Of which:

Table 1- Total of Confirmed and Considered VoT, by main purpose of THB

Purpose → Register classification ↓	THB for Labour Exploitation	THB for Sexual Exploitation	Other purposes
Confirmed VoT	417	111	41
Considered VoT	92	146	70

(Data last update: August 2017)



Cartogram 1 – Confirmed victims/Purpose of THB, per district (2008-2016)





- ☐ Spatial prevalence of confirmed VoT of THB for the purposes of sexual exploitation is especially found in:
 - ☐ Centre of Portugal (e.g. **Coimbra**),
 - ☐ North of Portugal (e.g. **Oporto** and **Braga**).

Table 1 a)- Total of Confirmed and Considered VoT, THB for Sexual Exploitation

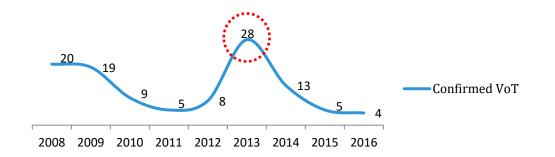
Purpose → Register classification ↓	THB for Sexual Exploitation
Confirmed VoT	111
Considered VoT	146



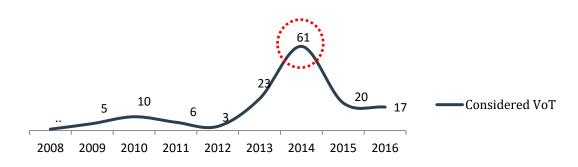
What do **STATISTICS tells us (or NOT)**?

☐ Longitudinal analysis:

Graph 1- Annual distribution of confirmed VoT for Sexual exploitation 2008-2016



Graph 2- Annual distribution considered VoT for Sexual exploitation 2008-2016



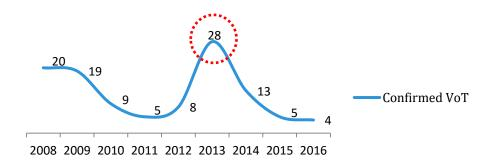
.. Data protected by statistical secrecy



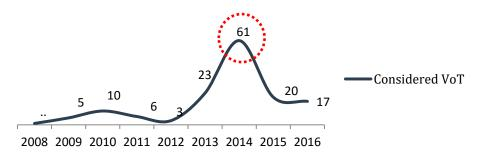
What do **STATISTICS tells us (or NOT)**?

☐ The Person in the context of the Event

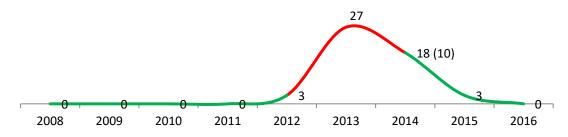
Graph 1- Annual distribution Confirmed VoT, THB for Sexual Exploitation 2008-2016



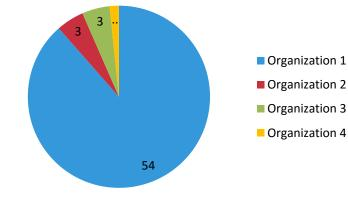
Graph 2- Annual distribution Cosidered VoT, THB for Sexual Exploitation 2008-2016



Graph 3- Annual distribution "Portugal as country of Transit 2008-2016"




Graph 4 - Total of registers in 2014, per organization



.. Data protected by statistical secrecy



2. The need to collect, analyse and disseminate information on THB within the context of sexual exploitation and a national action plan: an overview of related FINANCIAL and HUMAN COSTS



u	<u>Some</u>	categ	<u>ories</u> :
		Ú	

- ☐ Direct medical costs
- ☐ Costs of direct social consequences
- ☐ Human costs



ASSISTING VICTIMS OF HUMAN TRAFFICKING FOR SEXUAL EXPLOITATION AND MEASURING THE COSTS THEREOF Lisbon, 4-5 December 2017